


# QUENTIN<sup>™</sup> ON/OFF & VOLUME CONTROL VALVES



#### **MODEL NUMBER:**

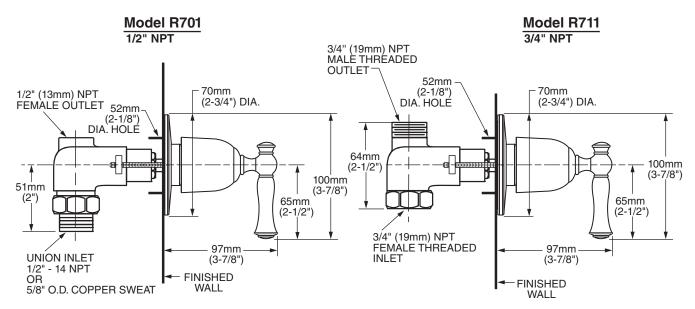
#### TRIM KITS:

☐ T440.700 Quentin On/Off & Volume Control Valve Trim

Valve Trim ONLY. Lever Handle. LESS Valve.

### **ROUGH VALVE BODIES:**

- R701 On/Off & Volume Control Valve Rough
  1/2" inlet/outlet. Less handle.
- R711 On/Off & Volume Control Valve Rough 3/4" inlet/outlet. Less handle.



# **GENERAL DESCRIPTION:**

Cast brass valve body. Washerless ceramic disc valve cartridge. Choice of 1/2" or 3/4" NPT inlets and outlets. Trim is brass construction.

# **PRODUCT FEATURES:**

**Brass Construction:** Durable - Excellent in high use applications. Ideal for prolonged contact with water.

**Ceramic Disc Valve Cartridge:** Assures a lifetime of drip-free performance.

### **SUGGESTED SPECIFICATION:**

In-wall single valve shall feature a cast brass valve body. Model R701 shall feature combination 1/2" NPT threaded and direct sweat inlets. 1/2" NPT female outlet. Model R711 shall feature 3/4" female inlet. 3/4" male outlet. Shall also feature 1/4 turn washerless ceramic disc valve cartridges. Trim shall be constructed of brass. Fitting shall be American Standard Model # T440.700.\_\_\_\_ (Trim) and R7\_1 (Rough Valve Body).

© 2013 AS America Inc.

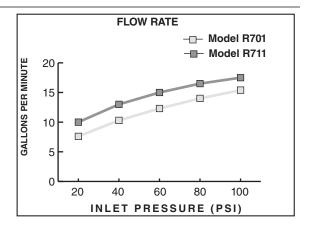


# QUENTIN<sup>™</sup> ON/OFF & VOLUME CONTROL VALVES

# **CODES AND STANDARDS**

These products meet or exceed the following codes and standards:

ASME A112.18.1 CSA B125.1



*			Finish Options		
KITS*	Product		Polished Chrome	Oil Rubbed Bronze	PVD Satin Nickel
≥	Number	Description	002	224	295
TR	T440.700	On/Off & Volume Control Valve Trim. Lever Handle. LESS Valve.			

JGH VALVE BODIES	Product Number	Description
ROUG B(	R701	In-wall single valve. 1/2" inlet/outlet. Less handle.
	R711	In-wall single valve. 3/4" inlet/outlet. Less handle.

### \*\* ROUGHS AND TRIMS MUST BE ORDERED SEPARATELY.

E

Meets the American Disabilities Act Guidelines and **ANSI A117.1** Requirements for the physically challenged.